

# Band Width Optimization in Blind Channels

B. Vamsi Krishna, B. Chakradar

B.Chakradar, Assistant Professor, CMR College of Engineering & Technology, Hyderabad, Telangana, India.(Email: bchakradhar@cmrcet.org

B.Vamsi Krishna, Assistant Professor, CMR College of Engineering & Technology, Hyderabad, Telangana, India.(Email: bvamsikrishna@cmrcet.org)

Article Info Volume 81

Page Number: 6417 - 6422

Publication Issue:

November-December 2019

Article History

Article Received: 5 March 2019

Revised: 18 May 2019 Accepted: 24 September 2019

Publication: 28 December 2019

#### Abstract:

In the digital communication system the complexity increases as the traffic increases it results an ISI (inter symbol Interference) due to multipath, signal is highly affected due to noises induced from the channel. To exploit combat dispersion, channel equalization is necessary we observe many conventional equalizers indeed we consequently going to blind channel equalization (BCE) to increase the throughput for effective utilization of Bandwidth. In this approach we remove trained sequence and estimating the channel with the received samples & statistics of symbols. Here we expalined in detail about the trained based equalization (TBE) & Non-Trained based equalization (NTBE) for channel estimation to be easy and best efficiency is obtained. Our research paper challenges the trained sequence estimation by using the adaptive algorithms in blind channels and its importance. With these adaptive algorithms we can estimate the signals in noise and remove ISI.

**Keywords:** Blind Channel Equalization (BCE), trained based equalization (TBE), Non-Trained based equalization (NTBE), ISI (inter symbol Interference).

## I. INTRODUCTION

The issue of ISI concealment is alluded to as deconvolution or channel adjustment. At present, a group of strategies for balancing and evaluating the channel dependent on the foundation of least mean-square blunder (MMSE) has turned out to be far reaching in building practice. These techniques expect the utilization of a preparation or pilot images known by the recipient to assess the channel and "train" the equalizer. Be that as it may, so as to build the data transfer capacity productivity daze deconvolution or channel leveling strategies have been growing as of late more effectively. The embodiment of these strategies is the assignment of balance and estimation of the channel from sensors yields without an earlier information of the first flag advanced correspondence channels are liable to intersymbol impedance (ISI). The ISI contortion of a channel is because of the limited transfer speed apportioned to the channel or the nearness of multipath impacts in the transmission medium. At the beneficiary, the ISI must be remunerated to remake the transmitted information images, and this is alluded to as channel evening out. Customarily, an equalizer learns the channel qualities through an underlying preparing period. During preparing, the transmitter conveys an information arrangement that is known and accessible in legitimate synchronism at the recipient.

The beneficiary uses this grouping as the ideal reference sign to modify the equalizer parameters. When the channel attributes have been adapted sufficiently well, the equalizer would then be able to change to a choice coordinated mode with the



distinguished image arrangement filling in as the reference signal. This choice guided adjustment enables an equalizer to track moderate varieties in the channel attributes during real information transmission. Preparing devours important transmission capacity asset and ought to be maintained a strategic distance from at whatever point conceivable. Moreover, in multipoint communicate correspondence frameworks, it is difficult to have a preparation period, and an equalizer must change itself dependent on boisterous channel perceptions without access to the ideal reference. This is known as visually impaired evening out.

The visually impaired leveling calculations recognize a correspondence channel model dependent on fitting higher request cumulants, which represents a nonlinear streamlining issue. Since higher request cumulant-based criteria are multimodal, regular slope search methods require a decent starting assessment to abstain from uniting to nearby minima. We present a novel plan which uses hereditary calculations to enhance the cumulant fitting cost work. A microgenetic calculation usage is embraced to further upgrade computational productivity.

In a genuine correspondence framework the correspondence channel isn't flawless, bothers brought about by blemishes on the transmission channel or impedance from outside world, for instance, can create a terrible usefulness of the channel. Having these issues the channel won't play out a level recurrence reaction and straight stage move mostly in view of bending. Impedance and clamor are defilements that happen from other radio frameworks and from arbitrary electrical sign created by characteristic procedures, individually. So as to play out a decent method for passing on data from transmitter to get the issues referenced before ought to be considered in demonstrating a correspondence framework. The principle task in this technique is to take the divert conditions and here and there modify it, or at the end of the day, a channel can be scientifically evaluated by an exchange work, at the yield, or at the beneficiary, it would be a framework with an opposite of that move work. A few issues emerge in demonstrating the channel; issues like nonlinearity or time difference actuate challenges. All these referenced issues are hindrances to approach a perfect recurrence reaction of the correspondence framework or to recognize the channel attributes precisely..

#### II.DIGITAL TRANSMISSION

A computerized transmission performs advanced messages that are essentially requested succession of images created by a discrete data source. Here the assignment is to move an advanced message from the source to the goal. In a simple correspondence framework issues like the channel recurrence transfer speed and the sign to commotion proportion cause blunders that show up in the got message, comparably, flagging rate and mistake likelihood assume jobs in computerized correspondence in particular in the yield messages. Commonly, a computerized correspondence channel can be displayed as a finite drive reaction filter (otherwise called a moving normal model) with an added substance commotion source. The point of visually impaired channel evening out is to recover the obscure information arrangements image to the remote channel. In other words: ascertain the Symbol Error Rate (SER). For this situation we propose a calculation dependent on ZF and MMSE equalizer, which is contrasted with the versatile channel calculations. In this paper, we study the visually impaired channel evening out utilizing the versatile channel calculations.

Computerized sign has typically a type of an Amplitude Modulated Pulse Train and are normally communicated by::

$$x(t) = \sum_{k} a_{k} P(t - KD)$$
----- (1)

whereepresents the adjusted adequacy of every image k, D is for heartbeat span or heartbeat to



beat interim and p(t) is the unmodulated heartbeat that has the qualities 1 or 0 intermittently. On account of paired flagging D shows bit span so D=Tb, and the bit rate is =1/Tb estimated in images every second or baud. Dazzle evening out is a procedure of recouping an obscure info information succession from a watched boisterous sign at the yield of an obscure channel. The principle preferred position of visually impaired channel balance is that it doesn't require a preparation arrangement, which would as a rule cause a decrease in the information rate.

In a transmission procedure there are a few annoyances, clamor defilement traverse from different sign a marvels portrayed as ISI – Inter Symbol Interference – that fundamentally is a type of bending of sign in which images meddle with resulting images. Decreasing the data transfer capacity of channel will lessen clamor yet would build the ISI, for that Nyquist expressed that the image rate r must be lower than the twice of channel transmission capacity..

On the rundown of the advanced transmission confinements is evident the channel, so to approach a perfect recurrence reaction the channel must be evened out. The equalizer is typically embedded between the collector and the channel regenerator. With this, it will expand the learning of the channel attributes that occasionally brings about some lingering ISI. An equalizer depends on the structure of a transversal channel, similar to it will be appeared afterward. The intensifier repays misfortunes in the channel and the channel LPF evacuates out of band defilements, the yield message is the recouped message from the advanced sign.

To transmit in longer removes passband advanced transmission is utilized, and requires balance strategies connected in simple sign. Advanced data has a great deal of approaches to be performed in a transporter wave, it can regulate

abundancy, recurrence or period of a sinusoidal bearer wave.

Any tweaked passband sign might be communicated in the quadrature-transporter structure:

$$xc(t)=Ac[xi(t)\cos(wct+\theta)-xq(t)\sin(wct+\theta)]$$
 - (3)

The bearer recurrence fc, plentifulness Ac and stage are consistent. The message is contained in the stage – I – and quadrature – q – segments. A plentifulness tweak (ASK – Amplitude Shift Keying) can be accomplished essentially utilizing a NRZ signal, another model is QAM (Quadrature Amplitude Modulation) that accomplishes higher adjustment speed. Stage Shits can likewise perform stage tweak regularly depicted as BPSK (Binary Phase Shift Keying, if the sign has four components in the letters in order the balance is QPSK (Quaternary Phase Shift Keying). A case of transmitter is in Fig. 1:

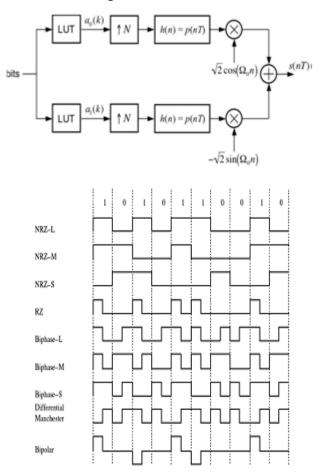


Figure 1: QPSK Transmitter



# III. EFFECTED CHANNEL

## a. INTERSYMBOL INTERFERENCE

In media transmission, entomb image impedance (ISI) is a type of twisting of a sign wherein one image meddles with ensuing images. This is an undesirable wonder as the past images have comparative impact as clamor, along these lines making the correspondence less solid. ISI is typically brought about by multipath proliferation or the inalienable non-straight recurrence reaction of a channel making progressive images "obscure" together. The nearness of ISI in the framework presents blunders in the choice gadget at the collector yield. Consequently, in the structure of the transmitting and accepting channels, the goal is to limit the impacts of ISI, and subsequently convey the computerized information to its goal with the littlest blunder rate conceivable. Approaches to battle entomb image obstruction incorporate versatile evening out and blunder adjusting codes.

Causes

# b. MULTIPATH PROPAGATION

One of the reasons for bury image obstruction is what is known as multipath engendering in which a remote sign from a transmitter arrives at the collector through a wide range of ways. The reasons for this incorporate reflection (for example, the sign may ricochet off structures), refraction, (for example, through the foliage of a tree) and climatic impacts, for example, air ducting and ionospheric reflection. Since these ways are various lengths - in addition to a portion of these impacts will likewise back the sign off this outcomes in the various renditions of the sign landing at various occasions. This postpone implies that part or the majority of a given image will be spread into the resulting images, consequently meddling with the right location of those images. Moreover, the different ways frequently twist the sufficiency and additionally period of the sign accordingly bringing on additional impedance with the got sign.

## c. BANDLIMITED CHANNELS

Another reason for bury image obstruction is the transmission of a sign through a band constrained channel, i.e., one where the recurrence reaction is zero over a specific recurrence (the cutoff recurrence). Going a sign through such a direct outcomes in the expulsion of recurrence segments over this cut-off recurrence; in expansion, the adequacy of the recurrence segments beneath the cut-off recurrence may likewise be weakened by the channel. This sifting of the transmitted sign influences the state of the beat that touches base at the beneficiary. The primary picture to the privilege exhibits this by demonstrating the impacts of separating a rectangular heartbeat; not exclusively is the state of the beat inside the principal image period changed, however it is spread out over the consequent image time frames. At the point when a message is transmitted through such a channel, the spread beat of every individual image will meddle with following images.

# IV.MEAN SQUARE ERROR CRITERIA (MSE)

By and large the channel estimation as per MSE they are no of methodologies in leveling however for ongoing we misuse Adaptive kind of evening out. Ordinary adjustment not fulfills

- 1. The merged properties if traffic increments
- 2. Ignores nearness of added substance clamor.
- 3. Heavy preparing (because of grid reversal which without anyone else's input is a test)
- 4. Non versatile (Calculated from time to time and isn't useful for fluctuating channels).

Ordinary sort of leveling should be possible mean square mistake between the got sign and



wanted sign. Where a versatile sort of balance is separated by the equalizer channel.

# **V.TYPES OF EQUALIZERS**

In a Linear Equalizer, the present and past estimations of the got sign are directly weighted by equalizer coefficients and summed to create the yield, utilizing the connection underneath

$$C(Z) = \sum_{K} C_{k} Z^{-K}$$
 (5.1)

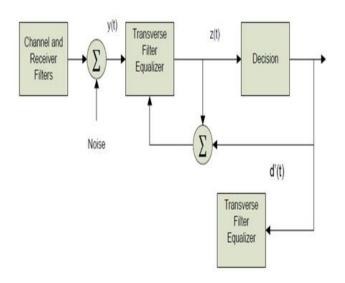
# 5.a) Zero-Forcing Equalizers:

In such kind of equalizers, it evacuates the total ISI without talking in thought the subsequent commotion improvement. Utilizing this, there is a considerable augmentation of the clamor control.

$$C(Z) = h^{-1}(z)$$
-----(5.2)

# 5.b) Mean Square Error Equalizers:

Such sort of equalizers endeavor to limit the absolute blunder between the slicer input and the transmitted information image



# 5.1 MMSE equalizer circuit VI.NEED OF ADAPTATION

Adaptive equalizers:

A large portion of the occasions the channel, other than being obscure, it is additionally changing with time, an answer can be accomplished by making a calculation that modify the taps of the channel by following the channel

and lead to the ideal estimations of the equalizer. Versatile leveling has various approaches to perform programmed calculations.

Points of interest of Adaptation:

- 1. Simple, no frameworks figuring engaged with the adjustment
- 2. In the group of stochastic inclination calculations
- 3. Approximation of the steepest plummet strategy
- 4. Based on the MMSE criterion.(Minimum Mean square Error)
- 5. Adaptive procedure containing two info signals:
  - 1.) Filtering process, creating yield signal.
  - 2.) Desired sign (Training succession)
  - 6. Recursive alteration of channel tap loads

In regular strategies for evening out is partitioned into two Modes:

#### 6.a) Decision coordinated Mode:

The collector choices are utilized to create the blunder signal Decision coordinated equalizer modification is successful in following moderate varieties in the channel reaction. In any case, this methodology isn't powerful during starting securing.

# 6.b) Training Mode:

To make equalizer appropriate in the underlying obtaining term, a preparation sign is required. In this method of activity, the transmitter produces an information image

Arrangement known to the recipient. When a concurred time has slipped by, the slicer yield is genuine information transmission starts. The collector choices are utilized to create the blunder

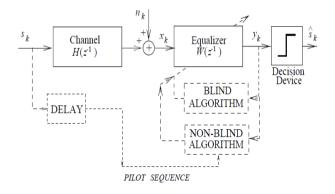


signal.in following moderate varieties in the utilized as preparing

# VII. NEED OF BLIND CHANNEL& RESULTS

With the development of cell phones and portable information correspondence frameworks. The present specialists face the issue of battle scattering of multipath presented by portable interchanges channels. One powerful route for battling the bending presented

By portable correspondence channels is to utilize versatile adjustment in the recipient. Anyway fast changing attributes of versatile channels require the successive utilization of preparing groupings which extraordinarily diminishes the transmission productivity and 18% of transfer speed is squandered in generally throughput



# 7.1 Explain the basic difference blind & conventional

## **Communication system model**

Distinctive evening out calculations are utilized to battle multipath blurring mutilation are 1) Fast recursive - Least Squares Decision-Feedback Equalization (FRLC – DFE) Algorithm.2) Godard dazzle balance calculation 3) Classical choice coordinated visually impaired calculation. 4) Maximum level Error calculation. Still the exploration is going on these.

#### VIII.CONCLUSION

This paper will clarifies the presentation instructional exercise for visually impaired leveling just as adaptivity that will difficulties the prepared consecutive techniques. We need to pressure that the ordinary channel evening out dependent on prepared succession isn't tasteful in light of the fact that in powerful assignment condition blurring impact more. To get best information rates and great outcomes the versatile calculations [VII] are extremely helpful and progressively dependable.

#### IX. REFERENCES

- O. Tanrikulu, B. Baykal, A. Constantinides, and J. Chambers, \Soft constraint satisfaction (SCS) blind channel equalisation algorithm," International Journal of Adaptive Control and Signal Processing, vol. 12, no. 2, pp. 117{134, 1998.
- NATO STANAG 4285, \Characteristics of 1200/2400/3600 bits per second single tone Modulators/demodulators for HF radio links," 1990.
- 3. S.G. Tanyer and C. Erol, \Broadcast analysis and prediction in the HF band," IEEE Trans. Broadcast Tech., vol. 44, pp. 226{231, June 1998.
- 4. S.G. Tanyer and C. Erol, \Statistical analysis of the high frequency noise."Submitted to IEEE Trans. Vehicular Tech., 1999.
- I. Fijalkow, A. Touzni, and J. Treichler, \Fractionally spaced equalization using CMA: Robustness to channel noise and lack of disparity," IEEE Transactions on Signal Processing..