

# An Ideal Enormous Information Work Process for Big Data Classification using Apache Spark and Machine Learning

<sup>1</sup>Anilkumar V. Brahmane, <sup>2</sup>Dr. B. Chaitanya Krishna

<sup>1</sup>Research Scholar, <sup>2</sup>Associate Professor,

Department of Computer Science and Engineering, Koneru Lakshmaiah Education Foundation, Vaddeswaram, AP,

India.

Article Info Abstract Volume 83 Establishment and focus: In the therapeutic field, data volume is continuously creating, and Page Number: 59 - 64 traditional procedures can't regulate it efficiently. In biomedical count, the endless **Publication Issue:** challenges are: the board, examination, and limit of the biomedical data. Nowadays, March - April 2020 colossal data development expect a critical activity in the organization, affiliation, and examination of data, using AI and man-made thinking frameworks. It in like manner empowers a quick access to data using the NoSQL database. Accordingly, gigantic data advancements join new structures to process remedial data in a manner like biomedical pictures. It ends up being basic to make strategies or possibly structures subject to colossal data progresses, for an absolute planning of biomedical picture data. System: This paper delineates tremendous data assessment for biomedical pictures, shows models nitty gritty in the literature, rapidly discusses new procedures used in taking care of, and offers closes. We battle for altering and widening related work systems in the field of tremendous data programming, using Hadoop and Spark structures. These give a perfect Article History and efficient structure for biomedical picture examination. This paper thus gives a wide

Article History Article Received: 24 July 2019 Revised: 12 September 2019 Accepted: 15 February 2020 Publication: 12 March 2020

Keywords: Classification, Machine Learning, Apache Spark, Hadoop.

graph of immense data examination to motorize biomedical picture investigation. A work

procedure with perfect methodologies and computation for every movement is proposed.

#### **1. Introduction**

The explanation "Tremendous Data" has changed into a predominant enunciation beginning late, with its use rehash copied every year inside the most recent decade as indicated by essential web crawlers [1]. Huge information is reliably depicted by three essential attributes called the "3V": volume (extent of information made), gathering (information from different portrayals) and (speed of information age) [2]. These days, we have two more "V": impulse (in-consistency of information) and veracity (nature of got information) [4,5]. In this manner massive information issues are

Published by: The Mattingley Publishing Co., Inc.

starting at now perceived by the "5V". Tremendous information is irrefutably not another term. The enormous information application is related in different fields of science including flourishing [1-4], development, web with social affiliation, and so on.

Goliath information in success is worried over critical datasets that are unnecessarily immense, an excessive amount of rapid, and ludicrously complex for therapeutic organizations suppliers to process and decipher with existing instruments [1]. Information are bit by bit made at extraordinary rates from different heterogeneous sources (e.g.,



laboratory and clinical information, patients' signs moved from inaccessible sensors, therapeutic offices assignments, and pharmaceutical biomedical information). In imaging, the frameworks that are settled inside clinical settings to get a picture are [3]: figured tomography, charming resounding imaging, x-bar, sub-atomic ultra sound, photograph acoustic imaging, imaging, fluoroscopy, and positron transmission tomography - arranged tomography (PET-CT). These systems take the restorative pictures with top notch and huge sizes. The pushed assessment of biomedical picture datasets has different useful applications. It connects with to adjust remotely radiological associations (e.g., experts can screen online image of patients so as to give a solution). Regardless, explicit stars are moderately not many and can't separate these a tremendous number of pictures made. With this move of biomedical picture information, new demands to Artificial Intelligence (AI) for AI (ML) structures to learn complex models are made. ML is utilized as the basic mechanism for refining sifted through data and information from grungy information, transforming them into altered wants and noteworthy hypotheses for differentiating applications.

Right now, will concentrate unequivocally on biomedical imaging with Big Data advances, close by Artificial Intelligence (AI) for mother chine learning. An assistant work technique depicts the ideal algorithm and framework revealed in the sythesis. We will display a work methodology playing out the techniques for confirming of biomedical picture information, evaluation, gathering, dealing with, tending to, plan, and tweaked finish of biomedical pictures. We portray the criticalness of ap-managing compacted biomedical pictures in a significant information plan. Two fundamental colossal information structures are proposed. The one depends upon MapReduce in Hadoop and the distinctive depends upon Spark. The two pro displayed structures will be contemplated.

The paper is made as fol-lows: section 2 reviews scattered frameworks in the field. In district 3, these methodology are mishandled hypothetically all through our work. Zone 4 shows the game plan and improvement of the structures. Results are poverty stricken down and examined in area 5. An end and future work are given in an area 6.

# 1.1 Objectives

The most targets of the work are displayed below:

- To create an successful preparing calculation f orthe profound learning systems to progress t he classification execution.
- To plan a modern profound learning classifier tending to contribute profoundly precise classification.
  To show a highlight vector comprising of Sparking hubs and last hubs on the premise of Spark engineering for classification.
- To devise an calculation that's able for tuning the profound learning organize to produce ide al weights.
- To plan a crossover optimization calculation f or selecting the ideal highlights for viable classification.

## 2. Methods

Helpful imaging supplies enormous data on organ farthest point and life structures so as to see the condition of diseases. We propose a work technique to deal with the strategies for picture arranging. The key objective of the work method is to give in each development the ideal ability that we need to acknowledge in order to have an ideal enormous information structure strategy.

Right now, decided structure was made to give a systematic methodology basic to isolating



enormous information in biomedical imaging from quiet information. The speculative system proposed is thick in Fig. 1. This figure shows the bits of colossal information structures for biomedical picture dealing with. We depend upon results as of late courses to structure immaculate calculations or techniques for each giant information arranging step.

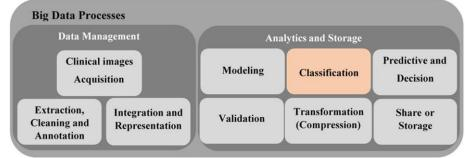


Figure 1. Large Data work process for biomedical picture preparing. Just grouping venture will be planned with Hadoop/Spark structure.

Information the board is the alliance, affiliation, and manage ance of enormous volumes of both sifted through and unstructured information. The objective of colossal information the authorities is to guarantee an odd state of information quality and availability for business learning and gigantic information assessment applications.

## • Extraction, Cleaning, and Comment

Extraction indicates a structure that engages to get significant biomedical pictures from the grungy data and, refines them with the objective that they can be used in the going with unsurprising advances. Cleaning is the structure that wipes out upheaval on got pictures. At this stage, we essentially need a channel. Remarks rely on a strategy, which grants including two or three information concerning the patient on pictures.

## • Integration and outline.

This is the improvement which intertwines the changed gathering of pictures in the databases. See of pictures is moreover possible at this level before examinations. Concerning beast data appraisal and offer, it is an entire program that bears the improvement of speculative, reasonable, fake knowledge, obvious frameworks for assessment of biomedical pictures, clinical assessment and patient survey.

# • Modeling.

The showing step relies on numerical models and computational estimations. This can be used to methodology pictures in a way that is progressively considerably clear. This advancement isn't required, and depends upon the likelihood of the image. For example, a 3D picture can be showed up in 2D to support its control.

## • Classification.

In our work strategy, the sales steps are set up under a regulated learning computation through an assistance vector machine (SVM). SVM is inspected a couple of other coordinated learning estimations considering the way where that SVM and neural framework are two gotten a handle on strategies used to order biomedical picture data. Without a doubt, in obliging imaging, SVM and neural structures take up to 42% and 31% selfsufficiently of the most used figurings. This estimation shows the proficiency of the SVM calculation. SVM is mainly used for portraying the subjects into two gatherings, where the outcome Yi is a classifier. Yi = -1 or 1 and addresses whether the ith considered patient has a spot with get-together 1 or 2, openly. SVM uses the informed features and models for application



on ventured data from a given source space, understanding a straight order model that thrashings various frameworks. SVM is effectively associated with biomedical pictures datasets as showed up in Refs. The get-together advance could be assistive to oversee picture databases into picture classes before recuperation or diagnostics. From now on, each pro will see only the biomedical photos of his capacity field.

#### • Prediction and decision.

Distinctive PC upheld evaluations have experience that is consistently amassed in the remedial imaging field. These methods rely on the ML computation. Basic Convolutional Neural Network (CNN) is one of the most used to robotize the course toward diagnosing signs from tolerant information. This is thinking about the way that the CNN yields over 88% exactness for end and treatment suggestion. For example, in 2017, Esteva et al. composed clinical pictures taken by phones using CNN and saw skin risky improvement. Esteva et al. gotten an expressness and affectability over 91%, which shows the introduction of CNN. Geert et al. related CNN on pleasing pictures dataset to see usually, reactions like bargaining progression prostate or sentinel lymph center point.

#### • Validation.

Backing is performed by finding affectability and expressness where veritable positive is the proportion of reactions enough anticipated on the photos, positive is the unbending number of signs showed up, genuine negative is the proportion of precisely foreseen liberal reactions, and negative is the proportion of obliging reactions showed up.

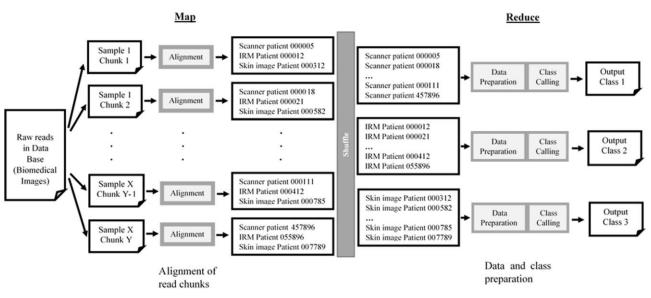


Figure 2. Hadoop MapReduce pipeline for biomedical picture order.

## • Transformation (Compression).

This development gives change of the change photographs. Here infers weight. Squeezing information in immense information arrangement is basic as we find in Refs. Without a doubt, goliath information weight frameworks permit the smothering of the multifaceted thought of huge information the authorities assignments inside such structures. This altogether impacts the various exercises that are passed on associations in a reference Cloud building. The weight framework is illustrative of information decay for goliath information evaluation. In actuality, diminishing the size of information makes them proficiently computational, progressively moderate and hence quicker, particularly for the information through putting to



the framework quickly. Essentially right now, thought behind immense information weight contains decreasing the size of information (pictures) as far as possible, transmission time, the heap up proficiency and tending to. Distributed computing movements can in like way be utilized to engage sharing of information. Passed on enrolling is an on-request understanding model settled on of self-choice, sifted through IT (gear or perhaps programming) assets. Passed on handling is fitting for gigantic information bioinformatics applications as it considers on-request provisioning of points of interest with a pay more only as costs arise model, thusly taking out the need of buying and keeping up exorbitant neighborhood figuring foundation for performing evaluations [5].

#### 3. Results

Here, we present the tremendous information intends to deal with the undertaking of work methodology delineated in Section 3. The fundamental objective of these architectures is to perceive how the information picture is managed since implementation. In any case, we base on Hadoop structure, and Spark system, and propose two designs for depiction experience as appeared in Fig. 1. No ifs, and or buts, the depiction organize addresses one of the standard bits of the proposed work process. Truly, the game-plan step packs each gathering of biomedical pictures (lunch hurt, pelvis, skin picture ... ) with every sales. At long last, expressive and appraisal time will be confined both for expert or CNN calculations. From this time forward, the strategy step must be well-organized.

# 3.1. Spark Engineering

In spite of Map and Reduce assignments, Spark correspondingly bolsters SQL questions, gushing information, AI and graph preparing information. With limits like in-memory information putting away and close constant dealing with, the presentation can be multiple times quicker than other colossal information movements. Blast keeps running over the current Hadoop Distributed File System (HDFS) foundation to give updated and extra functionalities. Clients make RDD's by applying practices called "changes, (for example, guide, channel and groupBy) to their information. We utilize these properties to build up a structure empowered to make the game-plan utilizing the Map and group By methodology. Fig. 3 shows our Spark arrangement model for the solicitation for picture information. So as to calculate the measure of pictures in each class, we utilized the technique Reduce By Key proposed in the Spark system. In Fig. 3, we utilized only one Reduce By Key. Regardless, subordinate upon the setting we up, can discover a couple Reduce By Key in a Spark structure. Accordingly, in Fig. 3, the photographs will be tallied and encompassed into a network. In like manner, we will almost certainly find a picture in its exceptional model, by prudence of this framework. Fig. 4 (a) clarifies how the assessment of the biomedical pictures should be possible utilizing a vital information building. Figs. 2 and 3 of assortment plans can be tended to in Fig. 4 (b) for an unparalleled perception. Fig. 4 (b) gives us the focal focuses that we need, to depict our photographs by class and set them up for the going with arranging step.



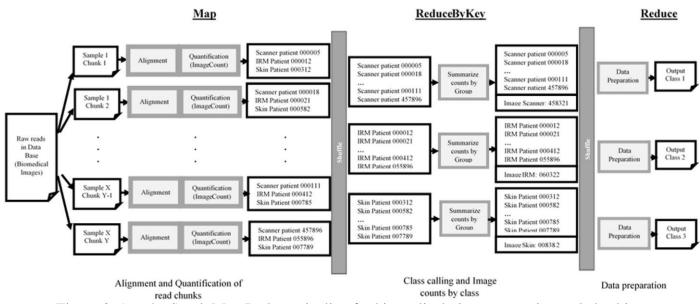


Figure 3. Apache Spark Map Reduce pipeline for biomedical picture grouping and checking.

#### 4. Conclusion

Enormous information biomedical picture was considered right now, techniques to make, direct, address, and separate imaging being created for biomedical application. Right now, proposed a work method for the association and evaluation of biomedical picture information subject to the contraptions of enormous information advancement. To structure our work method, we guided a creation audit to isolate the best figurings and frameworks generally reasonable for the association and evaluation of biomedical pictures. Thusly, we had the decision to give for each development of our work technique, а last ideal procedure/check to at get an arrangement. Our master showed work technique doesn't just permit the trading of picture information as by temperance of standard frameworks, at any rate it administers additionally from procuring, as far as possible and sharing of pictures. So as to display the utilization of huge information structure in our work method, we proposed and masterminded two architectures to play out the arrangement step. The essential arrangement proposed depends upon the Hadoop structure and the second on the Spark. We saw that the Spark building was the most complete since it invigorates the execution of tallies with its em-had relations with libraries. Our proposed structures are powerfully finished, simpler, and are adaptable in the entirety of the strategies for start than those proposed recorded as a printed copy.

#### References

- Andreu-Perez J, Poon CCY, Merrifield RD, Wong STC, Yang G-Z. Big data for health. Journal of Biomedical and Health Informatics 2015;19(4):1193–208.
- [2] Luo J, Wu M, Gopukumar D, Zhao Y. Big data application in biomedical research and health care: a literature review. Biomed Inf Insights 2016;8:1– 10.
- [3] Belle A, Thiagarajan R, Soroushmehr SMR, Navidi F, Beard DA, Najarian1 K. Big data analytics in healthcare. BioMed Res Int 2015:16.
- [4] Viceconti M, Hunter P, Hose R. Big data, big knowledge: big data for personalized healthcare. Journal of Biomedical and Health Informatics 2015;19(4):1209–15.
- [5] Yang A, Troup M, Ho JWK. Scalability and validation of big data bioinformatics software. Comput Struct Biotechnol J 2017:8. Article in press.